

**Chance McNeely** 

**Assistant to the Secretary for Policy** 

May 4, 2017



#### **Today's Discussion**

- Overview of DOTD
- ➤ Why to Invest in Transportation?
- ➤ How to Invest in Transportation?
- >Your Role in 2017





#### **SCOPE OF RESPONSIBILITY**







#### **SCOPE OF RESPONSIBILITY**



**357 thousand** acres mowed annually

**60,700** cu. yd. of litter removed







#### **SCOPE OF RESPONSIBILITY**





(incl. LOOP)

shallow-draft port authorities

### **AVIATION**

commercial airports


000





3,465 miles of railroad track



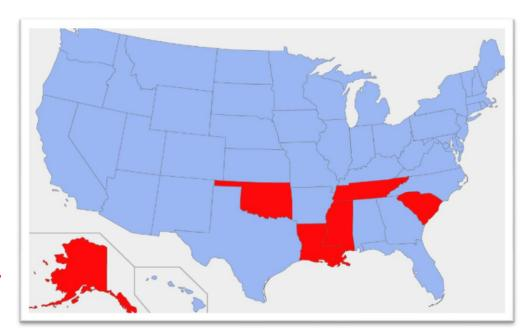


## Why Invest More In Transportation?



#### We Get What We Pay For

- > 44 states have increased transportation investment more recently than Louisiana
- > This explains the condition of our roads and bridges
- 8<sup>th</sup> worst in pavement condition
- 3<sup>rd</sup> worst in bridge condition
- 5<sup>th</sup> worst in vehicle fatality






#### Where Did We Go Wrong?

- 1. Decades of delayed investment
- 2. Political selection of projects
- 3. Not following best practices



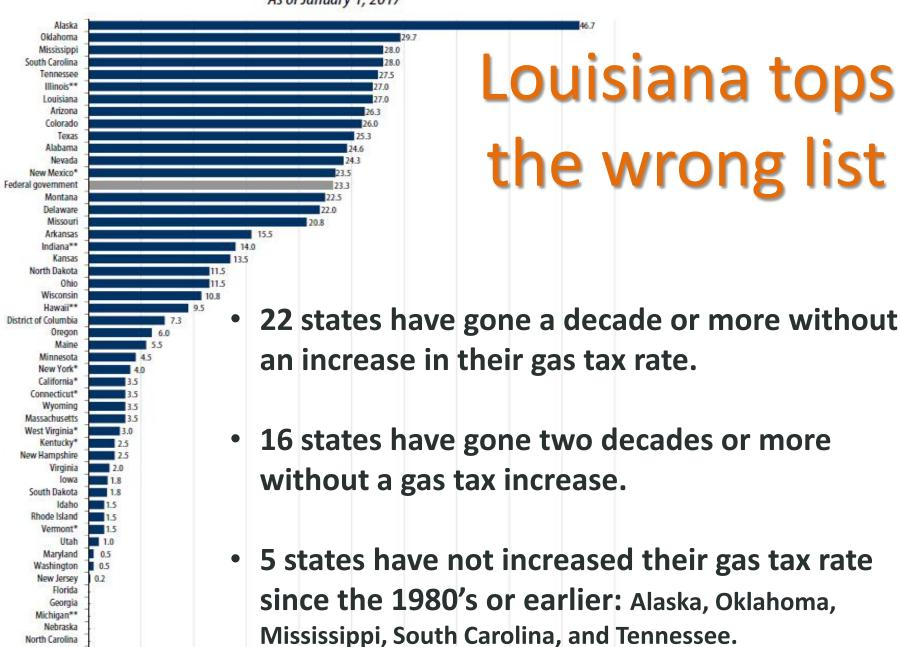




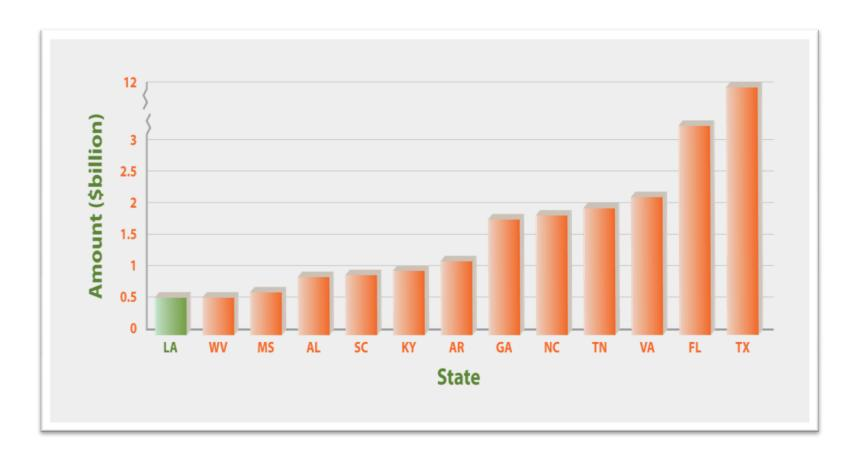
#### Years Since Last Gasoline Tax Increase

As of January 1, 2017

Pennsylvania



#### We Invest Less than our Neighbors






#### **Our Infrastructure Business Model**

1989

2017

- > 16 cent state fuel tax
- > 16 cent state fuel tax
  - 56% Inflation decrease





#### What Are We Doing Right?

- We have and continue to do more with less
- We constantly work to improve how we do our jobs
- 3. We follow national best practices with regards to the budget allocation and matching. DE TRANSPORT











#### **Process Driven Efficiency**

2004-06

Internal:

**DYE Study** 

Saved \$25M Annually 09-Today

Legislative:

Streamlining Commission

Ongoing, Saved \$5.3M 2011-13

**Executive:** 

Span of Control

From 1:5.3 to 1:5.7 12-Today

Internal:

**Operation 57** 

126 Man-Hour Efficiencies

133 Coming

2013-15

**Executive:** 

**GEMS** 

Saved \$26M

**Annual Internal Audits** 

**Annual Legislative Audits** 

Act 355 of 2015 Regular Session

**Enhanced Project Selection Process** 



#### **Administrative Efficiency**

\$1.7B Current Fiscal Year Budget

**Including Other Uses of TTF** 

Program and Project Delivery (Roads & Bridges) \$653.1M 37.3% Transportation Funding to Others \$451.1M 25.8%

Operations, Maintenance & Safety (Roads, Bridges & Other Modes of Transportation)
\$568.5M
32.5%

Administration and Support Services


\$78.3M

4.4%





DOTD has lower administrative costs/mile than 36 states.



In 2016
the average
Louisiana
driver paid
only
\$108 in state
gas taxes

See how \$108 compares to other yearly expenses



\$451
ALCOHOLIC BEVERAGES



\$1350 LSU FOOTBALL SEASON TICKETS



\$1736 APPAREL & SERVICES



\$2605 ENTERTAINMENT



\$2678 EATING OUT



## Taking Action on Transportation



#### The Political Imperative

- > Failure reduces the chances of success
  - 3<sup>rd</sup> & 4<sup>th</sup> year packages are next to impossible to pass
  - The cliff occurs prior to the next election cycle
- Public trust in elected officials will continue to erode due to lack of action



#### The Financial Imperative

- > Inability to match federal funds is imminent
  - \$700M formula funds will be reduced
  - Unable to take advantage of a Presidential package
- > Rapid reduction in toll credits
  - End of FY 18 we project to have a balance of \$18M down from \$111.2 programmed for FY 17
- Shrinking of our construction industry and State Economy
  - Reduces jobs while increasing construction cost




#### The Policy Imperative

- Construction program shrinks, problems grow
  - Economic Development suffers and hampers business
  - Louisiana becomes less competitive, nationally and internationally
  - Modal transportation competes as opposed to collaborate
- DOTD will be forced to make policy decisions from bad choices
  - Louisiana will lag further behind in national statistics
  - Safety, Congestion and structural condition of the system will continue to be compromised



#### **Keep In Mind**

- > Fuel tax is a user fee in its purest form
  - > Only tax of its kind consumption based and dedicated
  - Sustainable, proven way to invest in transportation
- $\geq$  1 cent fuel tax =  $\sim$ \$30M



#### People Agree

- There is a transportation spending problem
  - We need to invest more
  - Aging bridges are a concern
  - Every mode of transportation is important
  - We need to empower local government
  - We need to focus on both urban and rural needs
- Any new funds must be dedicated exclusively to transportation





#### **Louisiana Transportation in 2017**



The Governor appreciates, applauds, and supports the efforts of the Task Force.

- ✓ Public Private Partnerships
- ✓ Tolling
- ✓ PILOTs and TIFs
- Aviation fuel tax
- Truck Permits
- Truck Registrations
- Categorical allocations
- Index to protect value
- +\$700M Recurring Investment



# Your Role in Taking Action on Transportation



#### **Legislative Action**

- Implement Task Force recommendation of \$700 million annual investment in Infrastructure
  - Funding and policy considerations
  - Expectations have to be managed if we go less than what the Task Force is recommending





#### Help Make the Case

- The need is great and the time is NOW!
- > The facts support the ask and the proposed solutions
  - We are woefully underfunded
  - We are very capable of delivering
  - Investing in transportation improves overall quality of business and the quality of life
- This impacts every person every day in every way





**To Move Louisiana Forward**